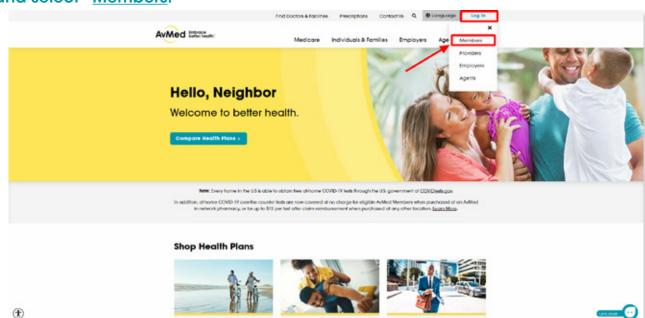


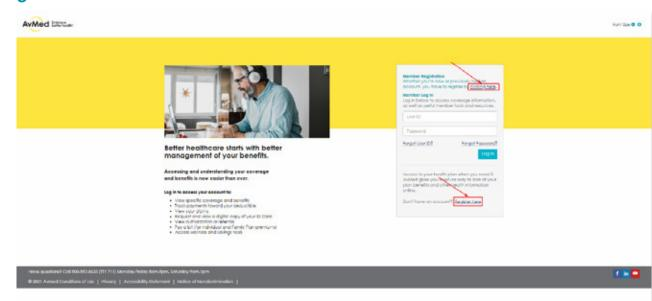
How to Register to the **MEMBER PORTAL**



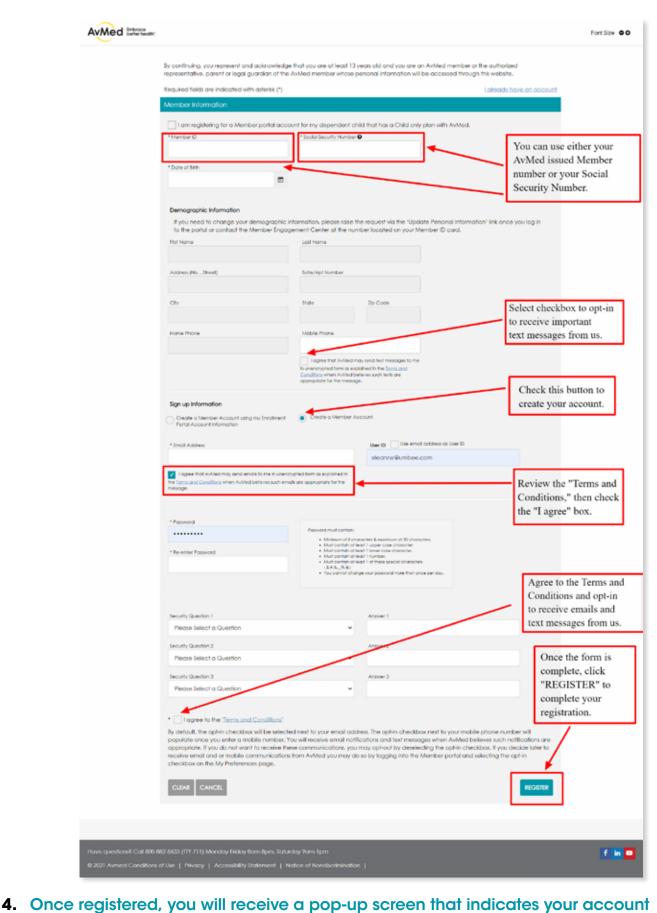
1. Go to www.AvMed.org and click on "Log In" in the upper right-hand corner and select "Members."



2. Register by clicking on either of the Register links on the Member Portal log in screen.



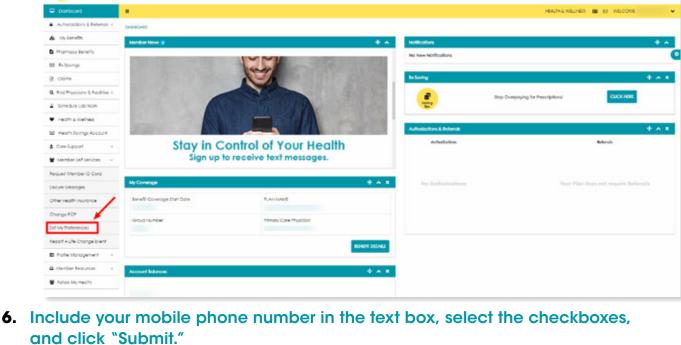
3. Complete all fields on the Registration form, review the Terms & Conditions and select the "I agree" checkbox to opt-in to receive email and text notifications from us. Then click "Register."



is established. Click "Ok," then go back to the Member Portal log in screen to immediately log in using your Username and Password that you created.

5. If you haven't already done so during the Registration process and would like

to opt-in to receive email and text notifications from us, click the "Member Self Services" drop-down and select the "Set My Preferences" link. AvMed Little



AvMed Little

